Pro**Labs**

C-SBRASIB-ADAC1M

***CMS Name more than 140 chars

Features:

- Up to 10Gbps bi-directional data links
- Dual SFP Connectors
- Industry Standard small form pluggable
- Hot Pluggable
- Single Power Supply 3.3V
- Operating Temperature: 0 to 70 Celsius
- RoHS Compliant and Lead-Free



Applications:

- 10G Ethernet
- 10G Fibre Channel

Product Description

This Brocade® (Formerly) 10G-SFPP-TWX-0101 to IBM® 90Y9427 dual oem compatible 10GBase-CU SFP+ to SFP + active direct attach cable has a maximum reach of 1.0m (3.3ft). It is 100% Brocade® (Formerly) to IBM® compatible and has been programmed, uniquely serialized, data-traffic and application tested to ensure that it is compliant and functional. This cable will initialize and perform identically to Brocade® (Formerly) and IBM®'s individual cables and is built to meet or exceed OEM specifications. This product complies with MSA (Multi-Source Agreement) standards and is TAA (Trade Acts Agreement) compliant. We stand behind the quality of our products and proudly offer a limited lifetime warranty.

ProLabs' transceivers are RoHS compliant and lead-free.

TAA refers to the Trade Agreements Act (19 U.S.C. & 2501-2581), which is intended to foster fair and open international trade. TAA requires that the U.S. Government may acquire only "U.S. – made or designated country end products."



General Specifications

| Parameter | Symbol | Min | Тур. | Max. | Unit | Notes |
|----------------------------|--------|------|---------|-------|-------|-------|
| Data Rate | DR | | 10.3125 | | Gbps | 1 |
| Bit Error Rate | BER | | | 10-12 | | |
| Operating Case Temperature | Тс | 0 | | 70 | °C | 2 |
| Storage Temperature | Tstg | -40 | | 85 | °C | 3 |
| Input Voltage | Vcc | 3.14 | 3.3 | 3.46 | V | 4 |
| Supply Current | Icc | | 100 | 300 | mA | 4 |
| Cable Impedance | Z | 90 | 100 | 110 | Ω | |
| Product Weight | GD | | 72 | | g/PCS | |
| Cable Weight | GC | | 26 | | G/M | |
| Dust Cap Weight | GS | | 0.80 | | g/PCS | |
| Wire Gauge | | | 30 | | AWG | |
| Tolerance Range | | | 2 | | ±cm | |

Notes:

- 1. IEEE 802.3ae compatible.
- 2. Case temperature.
- 3. Ambient temperature.
- 4. For electrical power interface.

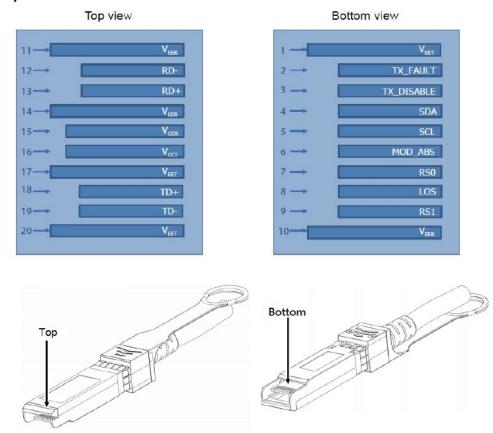
Pin Descriptions

| Pin | Symbol | Name/Description | Notes |
|-----|------------|---|-------|
| 1 | VeeT | Transmitter ground. Common with receiver ground. | 1 |
| 2 | Tx_Fault | Transmitter Fault. | |
| 3 | Tx_Disable | Transmitter Disable. Laser output disabled on "high" or "open." | 2 |
| 4 | SDA | Data line for Serial ID. | 3 |
| 5 | SCL | Clock line for Serial ID. | 3 |
| 6 | MOD_ABS | Module absent. Grounded within the module. | 3 |
| 7 | RS0 | No connection required. | |
| 8 | LOS | Loss of Signal. Logic 0 indicated normal operation. | 4 |
| 9 | RS1 | No connection required. | |
| 10 | VeeR | Receiver ground. Common with transmitter ground. | 1 |
| 11 | VeeR | Receiver ground. Common with transmitter ground. | 1 |
| 12 | RD- | Receiver Inverted DATA out. AC coupled. | |
| 13 | RD+ | Receiver Non0inverted DATA out. AC coupled. | |
| 14 | VeeR | Receiver ground. Common with transmitter ground. | 1 |
| 15 | VccR | Receiver power supply. | |
| 16 | VccT | Transmitter power supply. | |
| 17 | VeeT | Transmitter ground. Common with receiver ground. | 1 |
| 18 | TD+ | Transmitter Non-Inverted DATA in. AC coupled. | |
| 19 | TD- | Transmitter Inverted DATA in. AC coupled. | |
| 20 | VeeT | Transmitter ground. Common with receiver ground. | 1 |

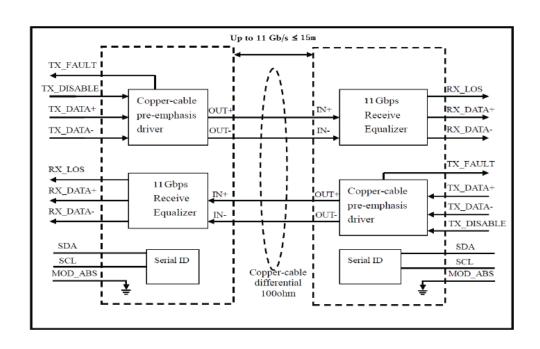
Notes:

- 1. Circuit ground is isolated from chassis ground.
- 2. Disabled: Tdis>2V or open, Enabled Tdis<0.8V.
- 3. Should be pulled up with $4.7k\Omega-10k\Omega$ on host board to a voltage between 2V and 3.6V.
- 4. LOS is open collector output.

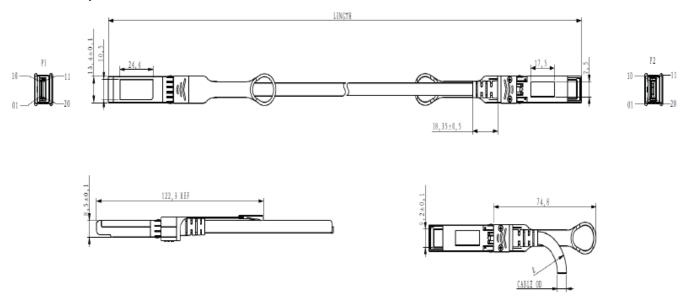
Electrical Pad Layout



Block Diagram



Mechanical Specifications



About ProLabs

Our experience comes as standard; for over 15 years ProLabs has delivered optical connectivity solutions that give our customers freedom and choice through our ability to provide seamless interoperability. At the heart of our company is the ability to provide state-of-the-art optical transport and connectivity solutions that are compatible with over 90 optical switching and transport platforms.

Complete Portfolio of Network Solutions

ProLabs is focused on innovations in optical transport and connectivity. The combination of our knowledge of optics and networking equipment enables ProLabs to be your single source for optical transport and connectivity solutions from 100Mb to 400G while providing innovative solutions that increase network efficiency. We provide the optical connectivity expertise that is compatible with and enhances your switching and transport equipment.

Trusted Partner

Customer service is our number one value. ProLabs has invested in people, labs and manufacturing capacity to ensure that you get immediate answers to your questions and compatible product when needed. With Engineering and Manufacturing offices in the U.K. and U.S. augmented by field offices throughout the U.S., U.K. and Asia, ProLabs is able to be our customers best advocate 24 hours a day.















Contact Information

ProLabs US

Email: sales@prolabs.com Telephone: 952-852-0252

ProLabs UK

Email: salessupport@prolabs.com Telephone: +44 1285 719 600